Impact of Fermentation Duration to Pyrolysis Process

By

Nurul Ain Binti R Asman

12159

Bachelor of Engineering (Hons) (Chemical Engineering)

SEPTEMBER 2012

Universiti Teknologi PETRONAS

Bandar Seri Iskandar

31750 Tronoh

Perak Darul Ridzuan

CERTIFICATION OF APPROVAL

Impact of Fermentation Duration to Pyrolysis Process

By

Nurul Ain Binti R Asman A project dissertation submitted to the Chemical Engineering Programme Universiti Teknologi PETRONAS In partial fulfilment of the requirement for the bachelor for the BACHELOR OF ENGINEERING (Hons) CHEMICAL ENGINEERING

Approved by,

(DR ASNA BINTI M ZAIN)

UNIVERSITI TEKNOLOGI PETRONAS TRONOH, PERAK

September 2012

CERTIFICATION OF ORIGINALITY

This is to certify that I amm responsible for the work submitted in this project, that the original work is my own except as specified in the references and acknowledgements and that the original work contained herein have not been undertaken or done by unspecified sources or persons.

(NURUL AIN BINTI R ASMAN)

ACKNOWLEDGEMENT

Throughout the course of the study, I have received advice, inspiration and invaluable support to who I would like to extend my sincere thanks. Therefore I would like to express my profound gratitude and deep regards to my guide Dr Asna binti M Zain for her exemplary guidance, monitoring and constant encouragement. Thanks to all my friends for their cooperation during the period of my project. Lastly, my thank to Muhammad Haniff bin Humam and Mohamad Saufi bin Zaini for their constant encouragement without which this project would not be possible.

ABSTRACT

Diminishing of fossil fuels cause the price of it becomes highly expensive and due to that it becomes less attractive to be the source of fuels especially in transportation sector. Thus most study is focus on searching the alternatives as the demands of it is also increasing day by day. The second generation of fuels production is biomass. However, the cost of raw biomass is also expensive that make the products also expensive. Now most researcher moving to third generation of fuels production that is lignocellulosic biomass. It is non value materials which is the residue of forestry has possibility to be one of the alternatives to the diminishing of fossil fuels. In this study,it will be discussed the lignocellulosic biomass, the conversion process of lignocellulosic biomass, pre treatment process and the modification on the pre treatment in order to produce low cost pre treatment and less time consuming.

TABLE OF CONTENTS

ACKNOWLE	DGEMENT	iii	
ABSTRACT		iv	
TABLE OF CO	ONTENT	v	
LIST OF FIGU	URE	vi	
LIST OF TAB	LE	vi	
CHAPTER 1	INTRODUCTION	1	
	1.1 BackgroundStudy	1	
	1.2 ProblemStatement	2	
	1.3 Objectives	2	
CHAPTER 2	LITERATUREREVIEW	3	
	2.1 Lignocellulosic Biomass	3	
	2.2 Biomass Conversion Process	5	
	2.3 Pre Treatment	10	
	2.4 Biological Pre Tretment	12	
CHAPTER 3	METHODOLGY	13	
	3.1 Flowchart	13	
	3.2 Methodology	14	
	3.3 Gantt Chart	16	
	3.4 Tools	17	
CHAPTER 4	RESULT AND DISCUSSION	18	
	4.1 Result	18	
	4.2 Discussion	20	
CHAPTER 5	CONCLUSIONS & RECOMMENDATION	24	
5.1 Conclusion		24	
5.2 Recommendations			
REFERENCE	S	25	
APPENDICES	b	26	

LIST OF FIGURE

Figure 1: Lignocellulosic Biomass component	2
Figure 2: Lignocellulosic Biomass Structure	3
Figure 3: Pie Chart of Lignocellulosic Biomass Component	4
Figure 4:Lignocellulosic Biomass Conversion Platform	6
Figure 5: Bio Chemical Conversion Process	7
Figure 6: Gassification Conversion Process	7
Figure 7: Pyrolysis Conversion Process	8
Figure 8: Pyrolysis Process Flowchart	10
Figure 9: Pre treatment Process	11
Figure 10: Oil Palm Residue	15
Figure 11: Dried Feed Stock	15
Figure 12: Dried Samples	16
Figure 13: Grinded Samples	16
Figure 14: Result	18
Figure 15: Result	19
Figure 16: Expected Result	19
Figure 17: Sample Bio Oil Component	20

LIST OF TABLE

Table 1: Component of Lignocellulosic Biomass Fraction	5
Table 2: Comparison for Conversion Methods	9
Table 3: Potential Yield of Biological Pre Treatment	13
Table 4: Five Samples	15
Table 5: Gantt Chart	16
Table 6: Tools and Equipment	17
Table 7: Result	18
Table 8: Result	18
Table 9: Feed Stock Characterization	21
Table 10: Charcterization	22
Table 11: Yield Elemental Analysis	23

CHAPTER 1

INTRODUCTION

1.1 BACKGROUND STUDY

Nowadays most research in chemistry, engineering, agriculture, and environmental mainly focus on clean technologies that operate on a sustainably produced feed stocks to the largest extent possible. Jean Paul Lange (2007) says that "governments across the world are stimulating the utilization of renewable energies and resources such as solar, wind, hydroelectricity and biomass."

This study basically significant to transportation fuel sector which is strongly dependent on petroleum, the non renewable source of carbon. Furthermore, as worldwide supply of fossil fuels is diminishes the price is very expensive hence is becomes less attractive as carbon source. Biomass is one of the alternatives of sustainable feed stocks that can replace the diminishing fossil fuels for the production energy.

Based on the journal of Catalytic Conversion of Biomass to Bio-fuels by David Martin Alonso, Jesse Q. Bond and James A. Dumesic(2010)

The overall strategy in the production of hydrocarbon fuels from biomass is (i) to reduce the substantial oxygen content of the parent feed stock to improve energy density and (ii) to create C-C bonds between biomass derived intermediates to increase the molecular weight of the final hydrocarbon product.

There are three general classes of feed stocks derived from biomass which are starchy feed stocks (sugars), triglyceride feed stocks and lignocellulosic feed stocks. Dr. Eid MA MAGEED and Dr.Hisham FM ALY (2008) say that "out of these lignocellusic materials are composed from carbohydrate polymers (cellulose and hemicelluloses) and the most abundant in the globe."

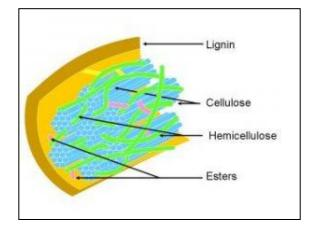


Figure 1 (Source: What is Lignocellulose ,2010)

Lignocellulosic biomass can be classified into four main categories which are agricultural residue, dedicated energy crops, forestry residues and municipal organic. However, from this four groups agricultural and forestry residue have major advantages as they have infrastructure in place for collection; transport and processing together with their abundance represent promising low cost feed stocks for the production of bio based chemicals.

1.2 PROBLEM STATEMENT

The uses of biomass as a renewable source of carbon for production of transportation fuels are promising alternative. There are three classes of biomass which are starchy feed stocks; triglyceride feed stocks and lignocellulosic feed stocks. Lignocellulosic biomass has potential to be one of the alternatives to replace the diminishing fuels due to its abundant represents and low cost feed stocks. Main challenges in converting the lignocellulosic biomass is the pre treatment process as it has very complex structure that makes it difficult to be access.

1.3 OBJECTIVE

Objective of this study is as follows:

1.3.1 To study the impact of fermentation duration towards pyrolysis process

CHAPTER 2

LITERATURE REVIEW

2.1 LIGNOCELLULOSIC BIOMASS

Lignocellulosic biomass is attractive as an inexpensive and most abundant feed stocks compared to two other biomass classification. Generally, it is consists of 40-50% of cellulose, 25-35% of hemicelluloses and 15-20% of lignin. Sun JX, Sun XF, Zhao H, Sun RC (2004) stated that "In lignocellulosic materials, cellulose is ordered into fibrils which are surrounded by a matrix and hemicelluloses."

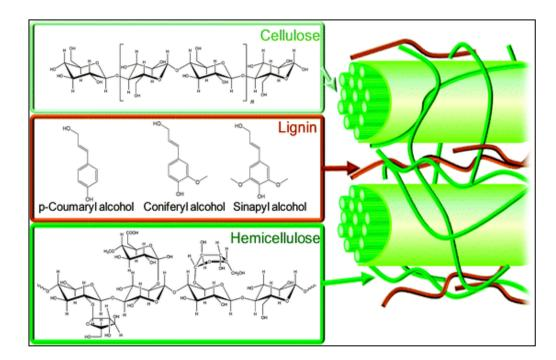
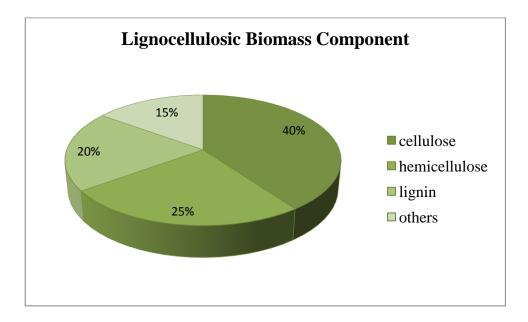


Figure 2 (Source: Bimetallic Catalyst for Upgrading of Biomass to fuels and Chemicals, 2012)

According to Jean Paul Lange (2007)

Lignocelluloses are much more difficult to convert than sugars, starches and oils. It is the fibrous material that forms the cell walls of the plants *architecture* that is consisted of three major components.

The components of lignocellulosic biomass can be summarized as follow:





Most industrial processes have considered lignocellulosic biomass as a promising alternative due to its advantageous and by concerning current demands. Compared to other renewable sources, lignocellulosic biomass feed stocks cost will be less due to its abundance represents. Besides, it will not affect food supplies as lignocellulosic biomass often a waste material of food and forestry. Utilizing it is considered as clean technology as burning it with coal power plant will not add carbon to the environment that brings major environmental impact. Lucia (2008) says that "It is not feasible to use a non-lignocellulosic, corn, to make a significant dent in our national or global demands."

Jean Paul Lange (2007) clearly state that

The world demand for energy is expected to double between years 2000 to 2050. Ways to overcome this is sought in the utilization of lignocellulosic materials such as residues from agriculture and forestry or energy crops. However, lignocellulose is quiet difficult to be converted due to its fibrous materials that form the cell walls of the plants. Darryn W. Rackemann and William OS Doherty (2011) says that "As a result of the architectural of lignocellulosics, one of the challenges of our time is to develop cost effective fractionation procedures for the release of sugars from lignocellulosics."

	Cellulose (wt%)	Hemicellulose (wt%)	Lignin (wt%)
Agricultural residues	35–55	25–35	15–30
Energy crops	30–50	20–40	10–20
Forestry residues	40–50	25–35	20–30

 Table 1

 (Source: The conversion of Lignocellulosics to Levulinic Acid, 2011)

2.2 BIOMASS CONVERSION PROCESS

According to David Martin Alonso, Jesse Q. Bond and James A. Dumesic (2010),

The overall goal of converting lignocellulosic biomass to hydrocarbon fuels is the removal of oxygen, combined with the formation of C-C bonds to control the molecular weight of the final hydrocarbons, and requiring the least amount of hydrogen from an external source such as steam reforming of petroleum.

Klass DL (1998) says that "A variety of chemistries and process can be applied to convert lignocellulosic materials to valuable fuels and chemicals."

There are two main strategies for conversion of lignocellulosic biomass to liquid biofuels. They are thermochemical platform which consists of gasification and pyrolysis and secondly is biochemical platform or also known as hydrolysis. Thermochemical are exploited in the pyrolysis to produce charcoal, oil and gases. Then, its gasification is to synthesis gas and hydrogen. Besides that, lignocelluloses can also be hydrolysed to liberate the lignin and depolymerised the polysaccharides to sugar. Basically all these conversion involve complex reactions of carbohydrate, the lignin and between carbohydrates and lignin.

According to Jean Paul Lange (2007)

Lignocellulose can be converted via three major routes:

- Pyrolysis to a complex and unstable oil with some gas and char
- Gasification and subsequent conversion to electricity or to liquid products such as alkanes or methanol
- Hydrolysis to sugars with subsequent transformation to fuels and chemicals via chemical conversion or fermentation.

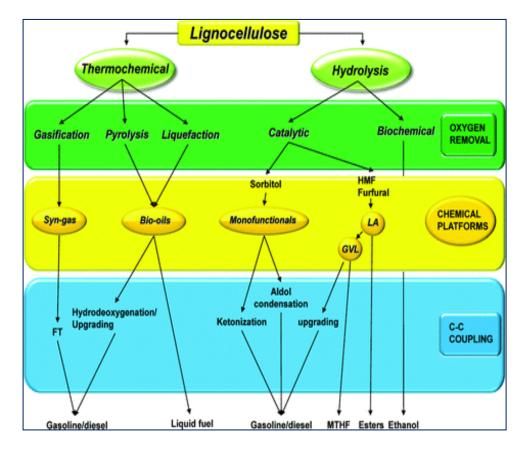


Figure 4 (Source: Catalytic Conversion of Biomass to Biofuels, 2010)

2.2.1 Biochemical (Hydrolysis) Platform

Thomas D. Foust, Andy Aden and Abhijit Dutta (2008) says that "Biochemical conversion routes rely on biocatalyst such as enzymes and microbial cells, in addition to heat and chemicals to convert biomass first to an intermediate mixed sugars streams and then to ethanol or other fermentation produced biofuel."

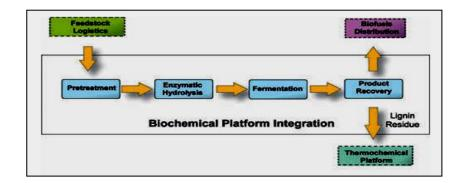


Figure 5 (Source: Biochemical Conversion Process, 2008)

2.2.2 Thermochemical Platform

In the other hand, thermochemical platform depends on heat or catalyst to be converted to an intermediate gas or liquid. Then followed by conversion step of that intermediate to biofuel. Both gasification and pyrolysis require higher temperature in order to convert lignocelluloses to biofuel. However, compared to gasification pyrolysis might needed lower temperature.

According to Thermochemical Conversion (2012)

It is effectively applied to any biomass feed stocks and complement biochemical work by converting lignin rich non- fermeable material left over from high starch feed stocks conversion. It also will enhance fuel yields in integrated bio refineries by combining conversion types with heat and power efficiencies to produce fuel and products.

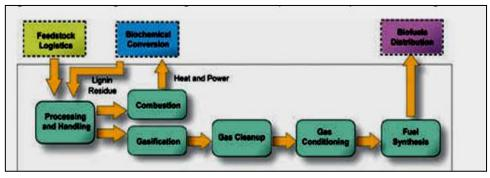


Figure 6 (Source: Thermochemical Converion Process, 2011)

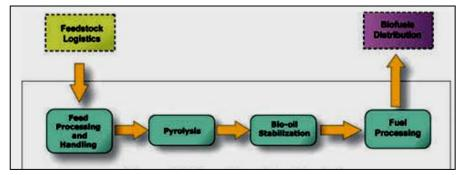


Figure 7 (Source: Thermochemical Conversion Process, 2011)

Bio Chemical	Thermo	ochemical
Dio Chemical	Gasification	Pyrolysis
Appropriates for	Carried out through	Takes place through
lignocelluloses	partial combustion	thermal, anaerobic
process if higher	of biomass to	decomposition of
selectivity is	produce syngas.	biomass.
desired in	Then, it can be	
biomass	upgraded to liquid	
utilization.	fuels such as diesel	
	and gasoline by	
	Fischer Tropsch	
	(FT) synthesis.	
	>1000K	650K- 800K
Lower	Lower	Lower
Decreased	Not constrained to a	Inexpensive and allow
process time.	particular plant	utilization of
Separate		lignocellulosic
spontaneously the		biomass.
water so do not		Do not require
require		extensive pre
distilataion		treatment steps.
process to purify		
the final product.		
Complex process.	End products	End products not suit
Expensive on	contains lot of water	for transportation fuel
order to isolate	and impurities	as it is extensively
the sugar		corrosive
monomers.		
	lignocelluloses process if higher selectivity is desired in biomass utilization. Lower Decreased process time. Separate spontaneously the water so do not require distilataion process to purify the final product. Complex process. Expensive on order to isolate the sugar	Bio ChemicalGasificationAppropriates forCarried out throughlignocellulosespartial combustionprocess if higherof biomass toselectivity isproduce syngas.desired inThen, it can bebiomassupgraded to liquidutilization.fuels such as dieseland gasoline byFischer TropschtfullFischer TropschtfullSynthesis.DecreasedNot constrained to aprocess time.particular plantSeparateParticular plantspontaneously theInternet and the sugarprocess to purifyInternet and the sugarfuel final product.End productscorder to isolateand impuritiesthe sugarInternet and the sugar

2.2.3 Comparison for All Methods

Table 2

After comparing, all the methods, pyrolysis process is the best choice for this study as it needs lower temperature instead of other methods. Besides it is much easier and simpler compared to other three methods.

For this study, the pyrolysis process is took place in Universiti Teknologi Mara (UiTM) Shah Alam and the pyrolysis reactor is customized by the university. Basically, the furnace will heat the temperature with the optimum temperature of pyrolysis process which is 773 K. Then, the gas will form and transferred to condenser to be condensed. The bio fuel is collected as the final product of the process.

Following is the flowchart of the pyrolysis process:

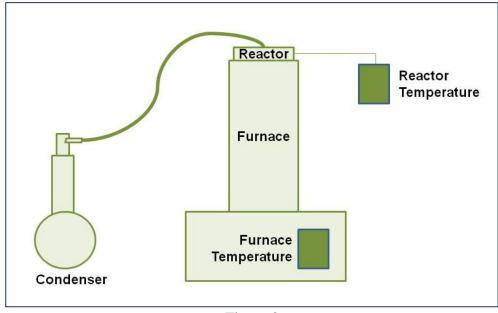


Figure 8

2.3 PRETREATMENT

Currently, many methods of pre treatment have been discovered in order to overcome biomass recalcitrance. Kamm B, Kamm M (2007) says that "LIgnocellulose, which is the most abundant organic biomass in the natural world, has been thought as one of the most important feed stocks in future bio refinery to produce bio energy, bio based chemicals and biodegradable materials." While in other articles by Claasen PAM, Van Lier JB, Contreas AML, Van Niel EWJ, Stijsma L, Stams AJM et al, (1999) says that, "It has been estimated that worldwide

production of 10-50 billion tons of dry lignocellulosic biomass, accounting for about half of the global biomass yield."

Even though it is quiet big demands, the biomass recalcitrance which is an outcome of the chemical composition and physical structure makes lignocellulosic biomass to be access to be broken down to its constituents. Thus, pre treatment is playing important role in order to achieve worldwide demands. Sticklen MB (2008) stated that "Plant cell walls are matrix of crosslinked polysaccharides networks, glycosylated proteins and lignin, in which cellulose mirofibrils are linked together with hemcelluloses and embedded with lignin, being like steel rods embedded in concrete."

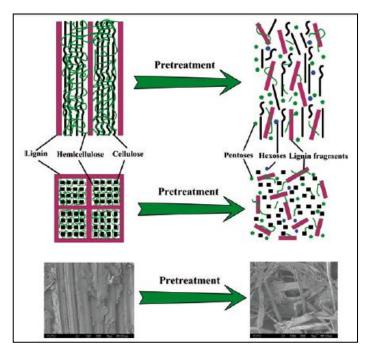


Figure 9 (Source: Lignins Grip on Biofuel production, 2007)

According to Xuebing Zhao, Lihua Zhang and Dehua Liu (2012)

The goals of pre treatments generally can be summarized as follows:

- 1. Remove and separate hemicelluloses from cellulose.
- 2. Disrupt and remove lignin sheath and/or redistribute he lignin components in cell wall.
- 3. Remove acetyl group for eliminating its interference with enzyme recognition to cellulose.

- 4. Decrease crystallinity and degree of polymerization of cellulose.
- 5. Increase the SSA of substrates by reducing particle size or increasing the porosity of the substrates.
- 6. Increase the porosity of substrates for facilitating the penetration of hydrolysis agent.

Basically, the ultimate aims of pre treatment is to make the cell wall of lignocellulosic biomass more accessible to the chemical or catalyst so that it can be broken down to its constituents thus can be convert to the bio fuel. Currently, the cost of converting lignocellulosic biomass is higher due to the first step of it which is to access the cell wall even though the cost of the feed stocks is the cheapest.

There are two main methods of pre treatment which are chemical pre treatment and biological pre treatment. For chemical pre treatment, various chemicals are used to pre treat the lignocelluloses while biological pre treatment is using microorganisms to increase enzymatic digestibility.

2.4 BIOLOGICAL PRE TREATMENT

Pre treatment is the first step of converting the lignocellulosic biomass as it is significantly improve the process of conversion and cut down the cost if the process can be done effectively. Xuebing Zhao, Lihua Zhang and Dehua Liu say that "Biological pre treatment refers to using some of microorganisms to pre treat biomass to increase enzymatic digestibility of remaining solids."

Bio pre treatment also consider as cheap pre treatment as it does not have to use any additional equipment and chemicals. It also environmentally friendly green method.

IMPACT OF FERMENTATION DURATION TO PYROLYSIS 2012

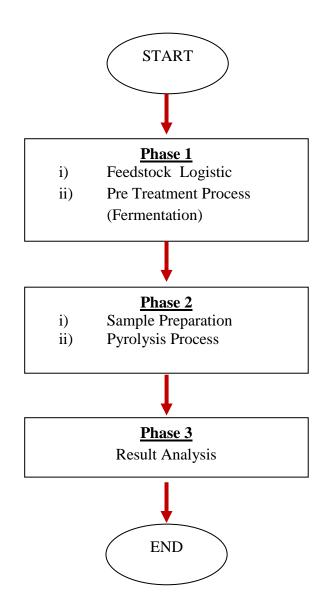
					Chemical &	Biotrans-
Building Blocks	Yeast or	Bacterial	Yeast or	Bacterial	Catalytic	formation
Dunuing Diveks	Fungal	Dacterial	Fungal	Dataenai	Processes	ronnauon
	AEROBIC FER	MENTATIONS	ANAEROBIC F	ERMENTATIONS	GHEIL-Engme TR	AMEFORMATIONS
	Commercial	Commercial	Commercial	Commercial	Commercial	Commercial
3 Carbon	Product - C	Product - C	Product - C	Product - C	Product - C	Product - C
3-Hydroxy propionic	Х	Х				
acid Glycerol	x	X	X	X		
Lactic acid	Ŷ	~	Ŷ		С	
Malonic acid	x		^	<u> </u>	X	
Propionic acid	~			X		
Serine	x	~		^		~
4 Carbon	^	6				6
4 Carloon 3-Hydroxy						
butyrolactone					X	
Acetoin	v	Х		X		
Aspartic Acid	X	Ŷ		A		x
Fumaric Acid	X	X			X	~
Malic acid	Ŷ	x		-	^	
Succinic acid	Ŷ	Ŷ		X		X
Threonine	x			~		<u>^</u>
5 Carbon	^	6				
	v		X			X
Arabitol	X		•	-	C	~
Furfural					С	
Glutamic	X	С				
Itaconic Acid	С					
Levulinic acid					X	
Xylitol	х		х	X		
8 Carbon						
2,5 Furan					X	
dicarboxylic acid					~	
Aconitic acid	X					
Citric acid	С					
Glucaric acid	X	X			X	
Gluconic acid	C	X				X
Levoglucosan					X	
Lysine	Х	C				
Sorbitol	Х	Х			С	X
Number in each	~ ~					
Pathway category*	21	14	4	6	11	7
Commercial	3	4	0	1	4	2
processes	3	4	v		4	2

Table 3: Biological Pre treatment(Source: Top Value added Chemicals from biomass, 2004)

CHAPTER 3

METHODOLOGY

3.1 FLOWCHART



3.2 METHODOLOGY OF THE EXPRIMENT

Phase 1

1. Feed stocks Logistic

- Feed stock which is lignocellulosic biomass (oil palm residue) is selected and collected.
- The feed stocks then are dried for few days before going for fermentation process.





Figure 10: Oil Palm residue

Figure 11: Dried feedstock


- 2. Pre Treatment
 - After that, the feed stocks then fermented. EM 1 microbes one of microbes available in market.
 - Five samples have been collected from the fermentation process.

Sample	Duration
Sample 1	0 day
Sample 2	7 days
Sample 3	14 days
Sample 4	21 days
Sample 5	28 days
Table 4	: Five samples

Phase 2

1. Sample Preparation

- All five samples have been dried in oven at temperature 103°C for a day to minimise the moisture in the samples.
- Then, all the samples have been grinded to small parts so that fasten the process of the pyrolysis.



1. Result Analysis

The duration of individual pyrolysis without biological pre treatment and with biological pre treatments will be recorded and compared.

3.3 GANTT CHART

	ACTIVITY	1	2	3	4	5	6	7	8	9	10	11	12	13	14
1	Feed Stock Logistic														
2	Fermentation Process														
3	Pyrolysis Process														
4	Sample Analysis														
5	Progress Report														
6	Pre SEDEX														
7	Final Report Dratf														
8	Final Report Submission														

3.4 TOOLS

NO	EQUIPMENT/ HARDWARE	REMARKS
1	Feed stock Logistic	Forestry waste (dried and cut into
		smaller pieces
2	Microbes	Yeast
3	Fermenter	Custom
4	Pyrolysis system	

CHAPTER 4

RESULT AND DISCUSSION

4.1 RESULT

4.1.1 Characterization of Raw Material

Based on APHA standard Calculation

Weight of	Weight of	Weight of		
Dried Samples, g	wet samples, g	samples, g	Total solid, %	Volatile Solid, %
50	100	20	50	60

Table 7

Where:

Total Solid, % =
$$\frac{Weight of Dried Samples,g}{Weight of Wet Samples,g} \times 100\%$$

Volatile Solid, %= $\frac{Weight of Dried Samples,g-Weight if Samples,g}{Weight of Samples,g} \times 100\%$

4.1.2 Pyrolysis Result

Sample	Samples Amount,g	Temperarture,° C	Duration , min	Yield amount, g	Yield Percentage , %
1	20	500	60	10	50
2	20	500	43	15	75
3	20	500	59	2.5	12.5
4	20	500	40	16	80
5	20	500	38	18	90

Table 8

Where, Yield Percentage,
$$\% = \frac{Yield \ Amount,g}{Samples \ Amount,g} \times 100\%$$

Impact to Duration for complete process

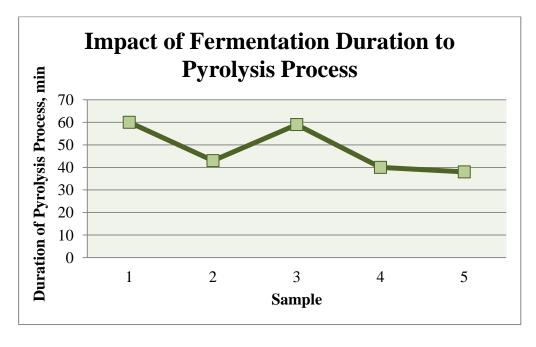


Figure 14

Impact to Yield Percentage

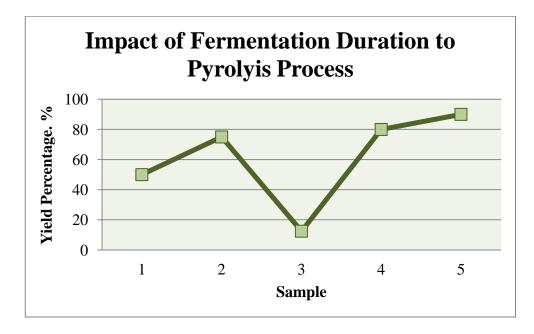


Figure 15

4.2 DISCUSSION

4.2.1 Effect of Fermentation Duration

Fixed Variable	: Temperature (500°C)
	· · · · · · · · · · · · · · · · · · ·

Sample Weight (20g)

Manipulated Variable: Duration of fermentation (five samples)

Sample	Duration
Sample 1	0 day
Sample 2	7 days
Sample 3	14 days
Sample 4	21 days
Sample 5	28 days
]	Table 9

Responding Variable : Duration for complete pyrolysis process

Yield Percentage

Hypothesis:

- The more the samples being fermented the faster the duration for pyrolysis prosess took place
- 2) The more the samples being fermented the higher the production yield percentage

Expected Result

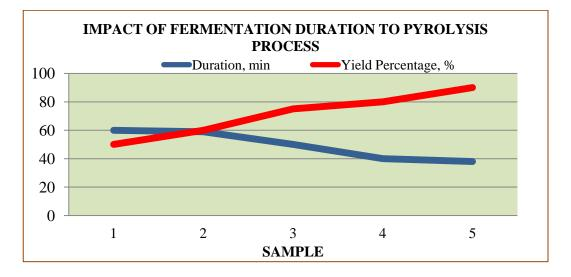


Figure 16

Based on the results obtained, the duration for completing pyrolysis process is decreasing as the fermentation duration is increasing except for Sample 3.

Fermentation is considered as biological pre treatment as it is using microorganism and no additional equipments and chemical is used. It will increase the enzymatic digestibility of the lignocellulosic biomass structure hence it is easier to be accessed.

According to Xuebing Zhao, Lihua Zhang and Dehua Lu (2012),

The employed micro organisms are usually capable of degrading lignin and carbohydrate polymer.

Basically, fermentation employs micro organism to break the cell wall which is consequently made the lignocellulosic biomass easy to be accessed for further conversion to bio fuel. These statements support the hypothesis that has been made which is fermentation is affected the duration of pyrolysis process. The more fermentation duration, duration of pyrolysis process is reduced.

However, due to some error while conducting the experiment the result turns to be slightly different from the hypothesis statement. Sample 3 takes longer time from expectation result. It might be due to the error while sample preparation. For better result in the future, the experiment needs to be repetitive so that the result acquire more precise.

In terms of production yield, the more fermentation duration the higher the production yield except for sample 3. As been mentioned above the fermentation process will increase the enzymatic digestibility of the structure. Therefore, the structure is easier to be accessed. Consequently, more yields is produced once the duration of fermentation is increasing.

4.2.3 Characterization of Feed Stock

Pyrolysis process is a thermal decomposition with absence of oxygen or air in order to produce bio fuel.

Below are the elemental analysis for the samples that has been made by Mohamad Azri Sukiran, Loh Soh Kheang, Nasrin Abu Bakar and Choo Yuen May (2011)

81.9
12.6
3.1
2.4

Table 10

(Source: Production and Characterization of Bio char from Pyrolysis Process, 2011)

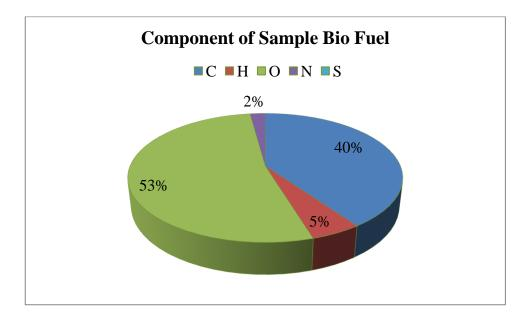
4.2.4 Default Feeds Stock of Yield Production

In pyrolysis process, bio fuel is produced by controlling oxygen feed. Basically, conversion of lignocellulosic biomass to bio fuel is still pilot plan and need further investigation for most impactful product.

Below is the extract of possible yield produced by lignocellulosic biomass to bio fuel.

ELEMENT	EFB (%)	TRUNK	FRONDS
C	53.78	40.64	52.28
Н	4.37	5.09	
0	41.5	53.12	
Ν	0.35	2.15	0.75
S	•		
CV(MJ/KG)	17.08	17.27	

Table 11 (Source: Biomass in Asia, 2008)



Below are the summarize of the elements of the products.

Figure 17

CHAPTER 5

CONCLUSION AND RECOMMENDATION

5.1 CONCLUSION

Pre treatment is very important process in converting lignocellulosic biomass. Biological pre treatment is one of the methods of the pre treatment. It is very cheap compared to other pre treatment as it does not need any additional chemical and equipments. Besides it is very environmentally friendly green methods. If previously fermentation took place after the chemical pre treatment, in this study the fermentation will come first as pre treatment before converting to bio fuel.

5.2 RECOMMENDATION

Lignocellulosic biomass is very significant feed stock in order to replace the diminishing of petroleum as currently being the primary sources for the fuel production. Therefore:

- i. Further study need to be done on the possible pre treatment for the lignocellulosic biomass so that the cost for converting it to bio fuel is more efficient.
- ii. Fermentation is one of the pre treatments that need to be seriously taken into consideration as the methods are very easy and cheaper as no additional chemical and equipment are needed. Besides, it is very friendly and green technology. Thus, careful studies on these methods need to be done.
- iii. Due to time constraint and technical error, the analysis of the products produced cannot be done. Hence, for more efficient investigation further study on the products need to be done and if possible further converted to fuel transportation

REFERENCES

Jean Paul Lange, 2007, "Lignocellulose conversion: an introduction to chemistry, process and economics", Shell Global Solutions, The Netherlands

David Martin Alonso, Jesse Q. Bond and James A. Dumesiec, 2010, "catalytic conversion of biomass to biofuels", University of Wiconsin Madison, US

Daniel Inman and Nick Nagel, 2010, "Feedstock handling and processing effects on biochemical conversion to biofuels", National Renewable Energy, Glden, CO USA

Darryn W Rackenmann and Willian OS Doherty, 2010, "The conversion of lignocellulosic to levulinic acid", University of Technology, Brisbabane 4001, Australia

Zewei Maiou, Yogenda Shastri, Tony E Script, lan C Hanson and KC Ting, 2011, "Lignocellulosic biomass feedstocks transportation, alternatives, logistics, equipment configurations and modelling", University if Illionois Urbana, IL USA

Sun JX, Sun XF Zhao H, and Sun RC, 2004, "Isolation and Characterization of Cellulose from sugarcane bagasse, polymer degradation", Stabax

Sticklen MB, 2008, "Plant genetic engineering for biofuel production:towads cellulosic ethanol", Nat Rev Gehet

Chapple C Ladiach M, Meilan R, 2007, "Loosening lignin's grip on biofuel production", Nat Biotechnol

Kamm B, and Kamm M, 2007, "Biorefineries multi product processes", Biochem Eng.Biotechnol

Claasen PAM, Van Lier, COntreas AML, Van Niel EWJ, Stijsma L, Stams AJM et al,1999, "Utilisation of biomass for the supply of energy carriers", Appl Microbial Biot

Thomas D Foust, Andy Aden, Abhijit Dutta, Steven Pilips, 2008, "An economic and environmental and a thermochemical lignocellulosic ethanol conversion processes", Springer Science

XXuebing Zhao, Lihua Zhang and Dehua Liu, 2012, "Biomass recalcitrance: part II: Fundamentals of different pre treatments to increase the enzymatic digestibility of lignocelluloses", Tsinghua University, Beijing China

Tatiana A. Zotina, Galina S. Kalacheva, Alexander Ya. Bolsunovsky, 2011, "Biochemical fractionantion and cellular distribution of americians and plutonium in the biomass of freshwater macrophytes", Akedimia Kaido, Budapest Hungary

Lucian A, Lucia,2008,"Lignocellulosic biomass, replace petroleum", Raleigh North Calorina

David Pimandell, Alison Marklein, Megan A Totch, Marisaa N. Karpoff, Gillian S. Paul, Robert Mc Conmenc, Joanna Kyrazis, Tim Krusser, 2009, "Food versus Biofuel: Environemental and Economic cost".

Xiaoi Fei Tian,2011,"Impact and prospective of fungal pre treatment of ligocellulosic biomass for enzymatic hydrolysis", Tropical Botanical Garden, Yunnan Province, China

T. Werpy and G Peterson, 2004, "Top value added chemicals from biomass", Department of Energy, US

Kevin Creig, 2008, "Biochemical conversion process", <<u>http://www1.eere.energy.gov/biomass/biochemical_processes.html</u>>

Kevin Creig, 2011, "Thermochemical conversion process", <<u>http://www1.eere.energy.gov/biomass/thermochemical_processes.html</u>>

Chun Hui Zhao, Xi Xia, Chun Xiang Lin, Dong Shen Tong, and Jorge Beltramini, 2011, "Catalytic conversion of lignocellulosic biomass to fine chemicals and fuels", China

Wan Asma I, Zulkafli. H and Nur Atiqah. S, 2012, "Bio Energy In Asia: Emerging Biomass Resources", Universiti Malaysia Pahang, Malaysia APPENDICES

					i.	on months and the		relation
	Calification	Herritos Autosos No degratation	Light Normood	Acet group Normonal	Accessible surboo area (ASA) See edution. See edution.	Celuices cryshiirthy Sortheart	Odition DP Berlint decession	ន ន ន
High energy radiation	Tome de proteixe "	Borliont depositor	Patistranovil and stadios claugo*	Patie	Regularit increase of Aur	Some damente'	forma de creaser	2, 66
Raam eeplecten	Litte chyrathio	Sprittern dependition	Petitienced, stati- and station diago and radiat fettor	Byritiser a front	Stylicart increase of safe	¥	Some Character	ਸ਼ੱ ਸ਼ੱ ਸ਼ੰਬੇ
	L Bh degrade to e	Patit daga dalar	Paria menara, ajurk- centart cirre chenge	Sign for and the travel	System hower of ASY	Som danner	Liffe decretos	a, 6,40
Liquid Indeator	Som degredetor	Syndrami dependent	Partial narrosal, zena stradian o larga"	Series In the series	System horse of ASY	Som danner	Som decretes	N 16' 42
Oblascid	lione departies	Nearly complete degradation	Peristremost, sprit- cul straten dange andrederfection	Compatie In Front	Signal cart increase of sol	Tome domain	Borne of	es é e
	Som degrade to r ⁰	Patistick peoples'	Signation frances and sub- structure disruption	Compilie In more	Significant increase of AGN	Hole Dia Diamanan'	Some decrease	a 6
	Som degrade to r ⁰	Partial che pa contra "	Signation from our and structure dir myterif	Company In France	Sector horse of ASK	Hole the Decrease	forn derreta ^r	0,10,100
Ę	Lille degradets r ⁰	Partial charges challent	Signation from out and structure direction	Company In Freed	Sector horse of ASK	Hole Ma Discrete and	forn dereta ^r	A, 14, 185
Oside in 1 de la Bracia II	L Bh degrade to e	Patrick produce	Syndamine at the second	Patal Arroad	System hower of ASK	horas o demand	Some decrease	a, <i>m</i> , as
Organics of out (so every set work)	Patial degradation ⁶	likaly corplete dependenti		Complete In France	Sector horse of ACK	denese of	Some decretes**	e z
Organización de Gregorización	Partiel degradation ⁴	Nearly complete depected bill	Sort centrer cost	htteen,	Dord cart increase of AUN	brance of derived	form decretor	Ŧ
onic liquida	Litto de prodution	Parti si cisgeschikm"	Partial removal*	¥	Significant increase of Adv.	Conseilad to anotpice of	Litte de casas	2, 107, 100
Concentrated photophonic activ	Litte chynaiter	Borticert depending	Bort centrem cvsf	Compate N road	Significant increase of Adv.	Conserted to an orphose of	Sorte Caratas	N.B. 153
	Litto ch grachter	Softant departer	Pertotromont, agrid- card structure change	Surfacet N root	Digiti cert increase of Adv.	¥	in the second se	7181, 1181, 1181
Skiegosi Furgi degadelar	Some de excelere	Pathal clogescattern*	Patistremost	¥	Inclusion of AGA"	¥	Some de casari	201 NA 100

APPENDIX I

28

APPENDIX II



APPENDIX III



APPENDIX IV



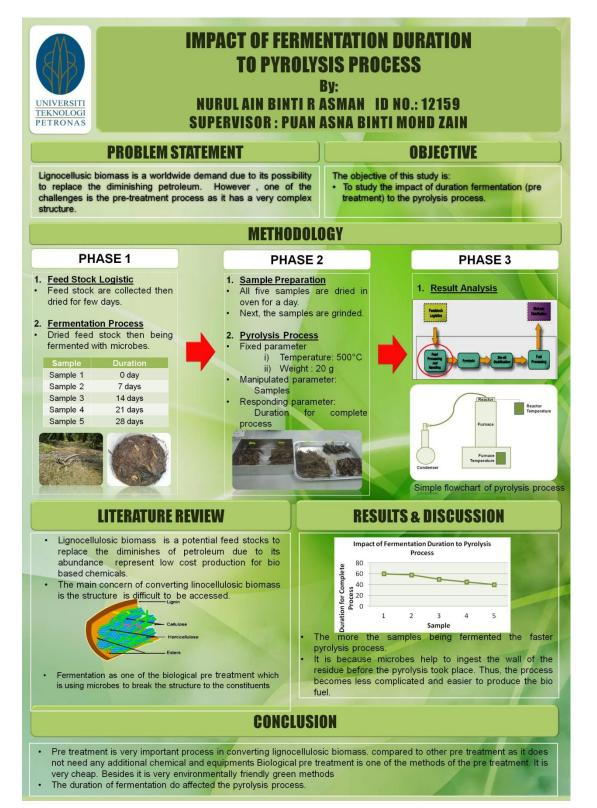
APPENDIX V



APPENDIX VI



APPENDIX VII



APPENDIX VIII

Impact of Fermentation Duration to Pyrolysis Process

Nurul Ain R Asman¹, Dr Asna M. Zain²

 ¹Final Year Student of Chemical Engineering Department, Universiti Teknologi PETRONAS,
 31750, Bandar Seri Iskandar, Tronoh, Perak.
 ²Lecturer of Chemical Engineering Department, Universiti Teknologi PETRONAS,
 31750, Bandar Seri Iskandar, Tronoh, Perak.

Abstract- Diminishing of fossil fuels cause the price of it becomes highly expensive and due to that it becomes less attractive to be the source of fuels especially in transportation sector. Thus most study is focus on searching the alternatives as the demands of it is also increasing day by day. The second generation of fuels production is biomass. However, the cost of raw biomass is also expensive that make the products also expensive. Now most researcher moving to third generation of fuels production that is lignocellulosic biomass. It is non value materials which is the residue of forestry has possibility to be one of the alternatives to the diminishing of fossil fuels. In this study,it will be discussed the lignocellulosic biomass, the conversion process of lignocellulosic biomass, pre treatment process and the modification on the pre treatment in order to produce low cost pre treatment and less time consuming.

I. Introduction

A. Literature review

Lignocellulosic Biomass

Lignocellulosic biomass is attractive as an inexpensive and most abundant feed stocks compared to two other biomass classification. Generally, it is consists of 40-50% of cellulose, 25-35% of hemicelluloses and 15-20% of lignin. Sun JX, Sun XF, Zhao H, Sun RC (2004) stated that "In lignocellulosic materials, cellulose is ordered into fibrils which are surrounded by a matrix and hemicelluloses."

According to Jean Paul Lange (2007)

Lignocelluloses are much more difficult to convert than sugars, starches and oils. It is the fibrous material that forms the cell walls of the plants *architecture* that is consisted of three major components.

The components of lignocellulosic biomass can be summarized as follow:

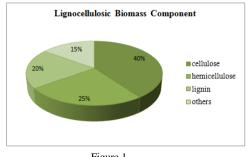


Figure 1

Most industrial processes have considered lignocellulosic biomass as a promising alternative due to its advantageous and by concerning current demands. Compared to other renewable sources, lignocellulosic biomass feed stocks cost will be less due to its abundance represents. Besides, it will not affect food supplies as lignocellulosic biomass often a waste material of food and forestry. Utilizing it is considered as clean technology as burning it with coal power plant will not add carbon to the environment that brings major environmental impact. Lucia (2008) says that "It is not feasible to use a non-lignocellulosic, corn, to make a significant dent in our national or global demands."

According to Jean Paul Lange (2007) clearly state that

The world demand for energy is expected to double between years 2000 to 2050. Ways to overcome this is sought in the utilization of lignocellulosic materials such as residues from agriculture and forestry or energy crops.

However, lignocellulose is quiet difficult to be converted due to its fibrous materials that form the cell walls of the plants. Darryn W. Rackemann and William OS Doherty (2011) says that "As a result of the architectural of lignocellulosics, one of the challenges of our time is to develop cost effective fractionation procedures for the release of sugars from lignocellulosics."

Agricultural residues	Cellulose (wt%) 35–55	Hemicellulose (wt%) 25–35	Lignin (wt%) 15–30
Energy crops	30–50	20–40	10–20
Forestry residues	40–50	25–35	20–30

(Source: The Conversion of Lignocellulosic to Levlunic Acid, 2011)

Biomass Conversion Process

According to David Martin Alonso, Jesse Q. Bond and James A. Dumesic (2010),

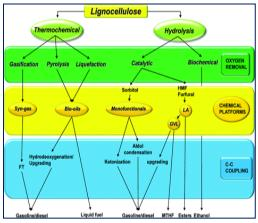
The overall goal of converting lignocellulosic biomass to hydrocarbon fuels is the removal of oxygen, combined with the formation of C-C bonds to control the molecular weight of the final hydrocarbons, and requiring the least amount of hydrogen from an external source such as steam reforming of petroleum. Klass DL (1998) says that "A variety of chemistries and process can be applied to convert lignocellulosic materials to valuable fuels and chemicals."

There are two main strategies for conversion of lignocellulosic biomass to liquid biofuels. They are thermochemical platform which consists of gasification and pyrolysis and secondly is biochemical platform or also known as hydrolysis. Thermochemical are exploited in the pyrolysis to produce charcoal, oil and gases. Then, its gasification is to synthesis gas and hydrogen. Besides that, lignocelluloses can also be hydrolysed to liberate the lignin and depolymerised the polysaccharides to sugar. Basically all these conversion involve complex reactions of carbohydrate, the lignin and between carbohydrates and lignin.

According to Jean Paul Lange (2007)

Lignocellulose can be converted via three major routes:

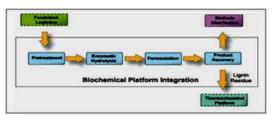
- Pyrolysis to a complex and unstable oil with some gas and char
- Gasification and subsequent conversion to electricity or to liquid products such as alkanes or methanol
- Hydrolysis to sugars with subsequent transformation to fuels and chemicals via chemical conversion or fermentation.



(Source: Conversion of Biomass to Bio fuel, 2010)

Biochemical (Hydrolysis) Platform

Thomas D. Foust, Andy Aden and Abhijit Dutta (2008) says that "Biochemical conversion routes rely on biocatalyst such as enzymes and microbial cells, in addition to heat and chemicals to convert biomass first to an intermediate mixed sugars streams and then to ethanol or other fermentation produced biofuel."

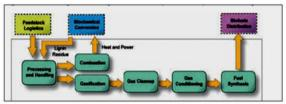


(Source: Biochemical Conversion Process, 2008) Thermochemical Platform

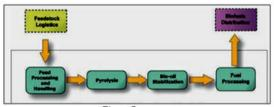
In the other hand, thermochemical platform depends on heat or catalyst to be converted to an intermediate gas or liquid. Then followed by conversion step of that intermediate to biofuel. Both gasification and pyrolysis require higher temperature in order to convert lignocelluloses to biofuel. However, compared to gasification pyrolysis might needed lower temperature.

According to Thermochemical Conversion (2012)

It is effectively applied to any biomass feed stocks and complement biochemical work by converting lignin rich non- fermeable material left over from high starch feed stocks conversion. It also will enhance fuel yields in integrated bio refineries by combining conversion types with heat and power efficiencies to produce fuel and products.



(Source: Thermochemical Conversion Process, 2011)



(Source: Thermochemical Conversion Proces, 2011)

After comparing, all the methods, pyrolysis process is the best choice for this study as it needs lower temperature instead of other methods. Besides it is much easier and simpler compared to other three methods.

For this study, the pyrolysis process is took place in Universiti Teknologi Mara (UiTM) Shah Alam and the pyrolysis reactor is customized by the university. Basically, the furnace will heat the temperature with the optimum temperature of pyrolysis process which is 773 K. Then, the gas will form and transferred to condenser to be condensed. The bio fuel is collected as the final product of the process Following us the process flowchart for pyrolysis.

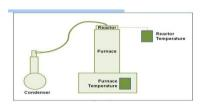
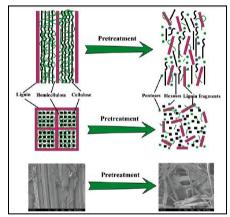


Figure 5

Pretreatment

Currently, many methods of pre treatment have been discovered in order to overcome biomass recalcitrance. Kamm B, Kamm M (2007) says that "LIgnocellulose, which is the most abundant organic biomass in the natural world, has been thought as one of the most important feed stocks in future bio refinery to produce bio energy, bio based chemicals and biodegradable materials." While in other articles by Claasen PAM, Van Lier JB, Contreas AML, Van Niel EWJ, Stijsma L, Stams AJM et al, (1999) says that, "It has been estimated that worldwide production of 10-50 billion tons of dry lignocellulosic biomass, accounting for about half of the global biomass yield."

Even though it is quiet big demands, the biomass recalcitrance which is an outcome of the chemical composition and physical structure makes lignocellulosic biomass to be access to be broken down to its constituents. Thus, pre treatment is playing important role in order to achieve worldwide demands. Sticklen MB (2008) stated that "Plant cell walls are matrix of crosslinked polysaccharides networks, glycosylated proteins and lignin, in which cellulose mirofibrils are linked together with hemcelluloses and embedded with lignin, being like steel rods embedded in concrete."



(Source: Lignin Grip of Biofuel Production, 2007)

According to Xuebing Zhao, Lihua Zhang and Dehua Liu (2012)

The goals of pre treatments generally can be summarized as follows:

- 1. Remove and separate hemicelluloses from cellulose.
- 2. Disrupt and remove lignin sheath and/or redistribute he lignin components in cell wall.
- 3. Remove acetyl group for eliminating its interference with enzyme recognition to cellulose.
- 4. Decrease crystallinity and degree of polymerization of cellulose.
- 5. Increase the SSA of substrates by reducing particle size or increasing the porosity of the substrates.
- 6. Increase the porosity of substrates for facilitating the penetration of hydrolysis agent.

Basically, the ultimate aims of pre treatment is to make the cell wall of lignocellulosic biomass more accessible to the chemical or catalyst so that it can be broken down to its constituents thus can be convert to the bio fuel. Currently, the cost of converting lignocellulosic biomass is higher due to the first step of it which is to access the cell wall even though the cost of the feed stocks is the cheapest.

There are two main methods of pre treatment which are chemical pre treatment and biological pre treatment. For chemical pre treatment, various chemicals are used to pre treat the lignocelluloses while biological pre treatment is using microorganisms to increase enzymatic digestibility.

Biological Pre Treatment

Pre treatment is the first step of converting the lignocellulosic biomass as it is significantly improve the process of conversion and cut down the cost if the process can be done effectively. Xuebing Zhao, Lihua Zhang and Dehua Liu say that "Biological pre treatment refers to using some of microorganisms to pre treat biomass to increase enzymatic digestibility of remaining solids."

Bio pre treatment also consider as cheap pre treatment as it does not have to use any additional equipment and chemicals. It also environmentally friendly green method.

B. Project Background

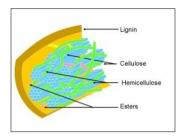
Nowadays most research in chemistry, engineering, agriculture, and environmental mainly focus on clean technologies that operate on a sustainably produced feed stocks to the largest extent possible. Jean Paul Lange (2007) says that "governments across the world are stimulating the utilization of renewable energies and resources such as solar, wind, hydroelectricity and biomass."

This study basically significant to transportation fuel sector which is strongly dependent on petroleum, the non renewable source of carbon. Furthermore, as worldwide supply of fossil fuels is diminishes the price is very expensive hence is becomes less attractive as carbon source. Biomass is one of the alternatives of sustainable feed stocks that can replace the diminishing fossil fuels for the production energy.

Based on the journal of Catalytic Conversion of Biomass to Bio-fuels by David Martin Alonso, Jesse Q. Bond and James A. Dumesic(2010)

The overall strategy in the production of hydrocarbon fuels from biomass is (i) to reduce the substantial oxygen content of the parent feed stock to improve energy density and (ii) to create C-C bonds between biomass derived intermediates to increase the molecular weight of the final hydrocarbon product.

There are three general classes of feed stocks derived from biomass which are starchy feed stocks (sugars), triglyceride feed stocks and lignocellulosic feed stocks. Dr. Eid MA MAGEED and Dr.Hisham FM ALY (2008) say that "out of these lignocellusic materials are composed from carbohydrate polymers (cellulose and hemicelluloses) and the most abundant in the globe."



(Source: What it is Lignocellulose ,2011)

Lignocellulosic biomass can be classified into four main categories which are agricultural residue, dedicated energy crops, forestry residues and municipal organic. However, from this four groups agricultural and forestry residue have major advantages as they have infrastructure in place for collection; transport and processing together with their abundance represent promising low cost feed stocks for the production of bio based chemicals

C. Problem statement

The uses of biomass as a renewable source of carbon for production of transportation fuels are promising alternative. There are three classes of biomass which are starchy feed stocks; triglyceride feed stocks and lignocellulosic feed stocks. Lignocellulosic biomass has potential to be one of the alternatives to replace the diminishing fuels due to its abundant represents and low cost feed stocks. Main challenges in converting the lignocellulosic biomass is the pre treatment process as it has very complex structure that makes it difficult to be access.

D. Objectives of project

Objectives of this study are as follows:

- 1. To study the impact of fermentation process which is biological pre treatment towards converting lignocellulosic biomass to biofuel?
- 2. To investigate the impact of fermentation duration to pyrolysis process.

EXPERIMENTAL METHODOLOGY

Phase 1

Feed stocks Logistic

II.

1) Feed stock which is lignocellulosic biomass (oil palm residue) is selected and collected.

2) The feed stocks then are dried for few days before going for fermentation process.

Pre Treatment

1) After that, the feed stocks then fermented.

2) Five samples have been collected from the fermentation process.

Phase 2

Sample Preparation

1) All five samples have been dried in oven at temperature 103°C for a day to minimise the moisture in the samples.

Sample	Duration
Sample 1	0 day
Sample 2	7 days
Sample 3	14 days
Sample 4	21 days
Sample 5	28 days
T 11 0	

Table 2

2) Then, all the samples have been grinded to small parts so that fasten the process of the pyrolysis.

Pyrolysis Process

Fixed Variable	le : Temperatu	ire (5	00°C)	
	Weight (2	20g)		
Manipulated	Variable:Duration	of	fermenta	tion (five
	samples)			
Responding	Variable:Duration	for	complete	pyrolysis
	process			

III. RESULTS AND DISCUSSIONS

A. Result

Characterization of Raw Material

	Weight of	Weight of	Weight of	Total	Volatile
	Dried	wet	U		
	Samples, g	samples, g	samples, g	solid, %	50110, %
	50	100	20	50	60
L					

Where:

Total Solid, % =
$$\frac{Weight \ of \ Dried \ Samples,g}{Weight \ of \ Wet \ Samples,g} \times 100\%$$

Volatile Solid, %=

$$\frac{Weight of Dried Samples,g-Weight if Samples,g}{Weight of Samples,g} \times 100\%$$

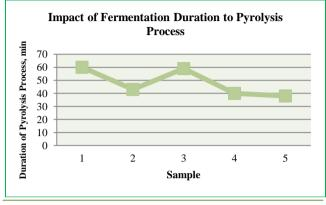
Pyrolysis Result

Sample	Amount before process, g	Temper arture,° C	Durat ion, min	Amount After Process, g	Yield Percent age, %
1	20	500	60	10	50
2	20	500	43	15	75
3	20	500	59	2.5	12.5

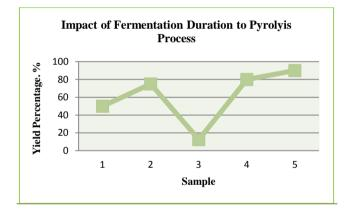
	4	20	500	40	16	80
	5	20	500	38	18	90
Table 7						

Where, Yield Percentage, $\% = \frac{Yield \ Amount,g}{Samples \ Amount,g} \times 100\%$

Impact to Duration For Complete Process



Impact to Yield Percentage



B. Discussion

Effect of Fermentation Duration

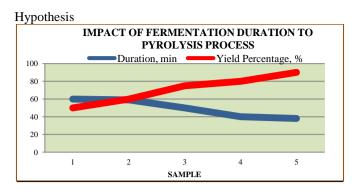
Fixed Variable : Temperature (500°C)

Sample Weight (20g)

Manipulated Variable: Duration of fermentation

(five samples)

Sample	Duration
Sample 1	0 day
Sample 2	7 days
Sample 3	14 days
Sample 4	21 days
Sample 5	28 days
	Table 9



Based on the results obtained, the duration for completing pyrolysis process is decreasing as the fermentation duration is increasing except for Sample 3.

Fermentation is considered as biological pre treatment as it is using microorganism and no additional equipments and chemical is used. It will increase the enzymatic digestibility of the lignocellulosic biomass structure hence it is easier to be accessed.

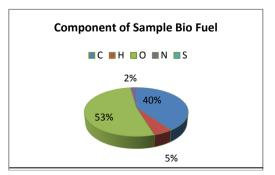
According to Xuebing Zhao, Lihua Zhang and Dehua Lu (2012),

The employed micro organisms are usually capable of degrading lignin and carbohydrate polymer.

Basically, fermentation employs micro organism to break the cell wall which is consequently made the gnocellulosic biomass easy to be accessed for further conversion to bio fuel. These statements support the hypothesis that has been made which is fermentation is affected the duration of pyrolysis process. The more fermentation duration, duration of pyrolysis process is reduced.

Characterization of Samples

ELEMENT	EFB (%)	TRUNK	FRONDS
C	53.78	40.64	52.28
Н	4.37	5.09	
0	41.5	53.12	
N	0.35	2.15	0.75
S			
CV(MJ/KG)	17.08	17.27	



IV CONCLUSION AND RECOMMENDATION

A. Conclusion

Pre treatment is very important process in converting lignocellulosic biomass. Biological pre treatment is one of the methods of the pre treatment. It is very cheap compared to other pre treatment as it does not need any additional chemical and equipments. Besides it is very environmentally friendly green methods. If previously fermentation took place after the chemical pre treatment, in this study the fermentation will come first as pre treatment before converting to bio fuel.

B. Recommendation

Lignocellulosic biomass is very significant feed stock in order to replace the diminishing of petroleum as currently being the primary sources for the fuel production. Therefore:

- i. Further study need to be done on the possible pre treatment for the lignocellulosic biomass so that the cost for converting it to bio fuel is more efficient.
- Fermentation is one of the pre treatments that need to be seriously taken into consideration as the methods are very easy and cheaper as no additional chemical and equipment are needed. Besides, it is very friendly and green technology. Thus, careful studies on these methods need to be done.
- iii. Due to time constraint and technical error, the analysis of the products produced cannot be done. Hence, for more efficient investigation further study on the products need to be done and if possible further converted to fuel transportation

V ACJNOWLEDGEMENT

Throughout the course of the study, I have received advice, inspiration and invaluable support to who I would like to extend my sincere thanks to Puan Asna binti M Zain my supervisor, Muhammad Haniff bin Humam, and all my friends.

VI REFERENCES

Jean Paul Lange, 2007, "Lignocellulose conversion: an introduction to chemistry, process and economics", Shell Global Solutions, The Netherlands

David Martin Alonso, Jesse Q. Bond and James A. Dumesiec, 2010, "catalytic conversion of biomass to biofuels", University of Wiconsin Madison, US

Daniel Inman and Nick Nagel, 2010, "Feedstock handling and processing effects on biochemical conversion to biofuels", National Renewable Energy, Glden, CO USA Darryn W Rackenmann and Willian OS Doherty, 2010, "The conversion of lignocellulosic to levulinic acid", University of Technology, Brisbabane 4001, Australia

Zewei Maiou, Yogenda Shastri, Tony E Script, lan C Hanson and KC Ting, 2011, "Lignocellulosic biomass feedstocks transportation, alternatives, logistics, equipment configurations and modelling", University if Illionois Urbana, IL USA

Sun JX, Sun XF Zhao H, and Sun RC, 2004, "Isolation and Characterization of Cellulose from sugarcane bagasse, polymer degradation", Stabax

Sticklen MB, 2008, "Plant genetic engineering for biofuel production:towads cellulosic ethanol", Nat Rev Gehet

Chapple C Ladiach M, Meilan R, 2007, "Loosening lignin's grip on biofuel production", Nat Biotechnol

Kamm B, and Kamm M, 2007, "Biorefineries multi product processes", Biochem Eng.Biotechnol

Claasen PAM, Van Lier, COntreas AML, Van Niel EWJ, Stijsma L, Stams AJM et al,1999, "Utilisation of biomass for the supply of energy carriers", Appl Microbial Biot

Thomas D Foust, Andy Aden, Abhijit Dutta, Steven Pilips, 2008, "An economic and environmental and a thermochemical lignocellulosic ethanol conversion processes", Springer Science

XXuebing Zhao, Lihua Zhang and Dehua Liu, 2012, "Biomass recalcitrance: part II: Fundamentals of different pre treatments to increase the enzymatic digestibility of lignocelluloses", Tsinghua University, Beijing China

Tatiana A. Zotina, Galina S. Kalacheva, Alexander Ya. Bolsunovsky, 2011, "Biochemical fractionantion and cellular distribution of americians and plutonium in the biomass of freshwater macrophytes", Akedimia Kaido, Budapest Hungary

Lucian A , Lucia,2008,"Lignocellulosic biomass, replace petroleum", Raleigh North Calorina

David Pimandell, Alison Marklein, Megan A Totch, Marisaa N. Karpoff, Gillian S. Paul, Robert Mc Conmenc, Joanna Kyrazis, Tim Krusser, 2009, "Food versus Biofuel: Environemental and Economic cost".

Xiaoi Fei Tian,2011,"Impact and prospective of fungal pre treatment of ligocellulosic biomass for enzymatic hydrolysis", Tropical Botanical Garden, Yunnan Province, China

T. Werpy and G Peterson, 2004, "Top value added chemicals from biomass", Department of Energy, US

Kevin Creig, 2008, "Biochemical conversion process", <<u>http://www1.eere.energy.gov/biomass/biochemical process</u> <u>es.html</u>> Kevin Creig, 2011, "Thermochemical conversion process", <<u>http://www1.eere.energy.gov/biomass/thermochemical_pro</u>cesses.html>

Chun Hui Zhao, Xi Xia, Chun Xiang Lin, Dong Shen Tong, and Jorge Beltramini, 2011, "Catalytic conversion of lignocellulosic biomass to fine chemicals and fuels", China

Wan Asma I, Zulkafli. H and Nur Atiqah. S, 2012, "Bio Energy In Asia: Emerging Biomass Resources", Universiti Malaysia Pahang, Malaysia